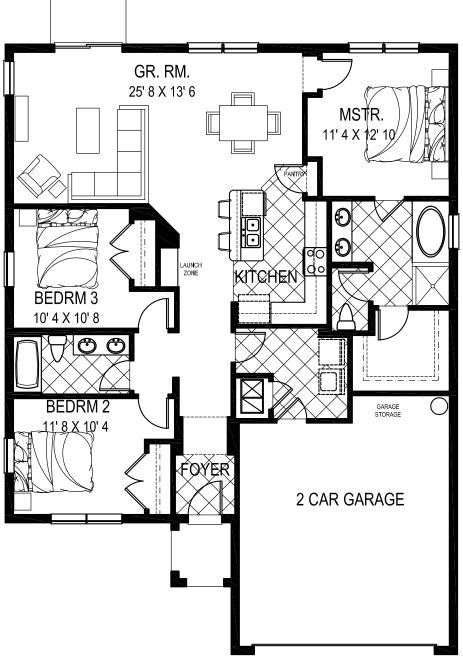
Living Area: 1,500 Sq. Ft. Front Entry: 30 Sq. Ft. Garage: 426 Sq. Ft. TOTAL: 1,956 Sq. Ft.












Living Area: 1,500 Sq. Ft.
Front Entry: 30 Sq. Ft.
Garage: 426 Sq. Ft.

TOTAL: 1,956 Sq. Ft.









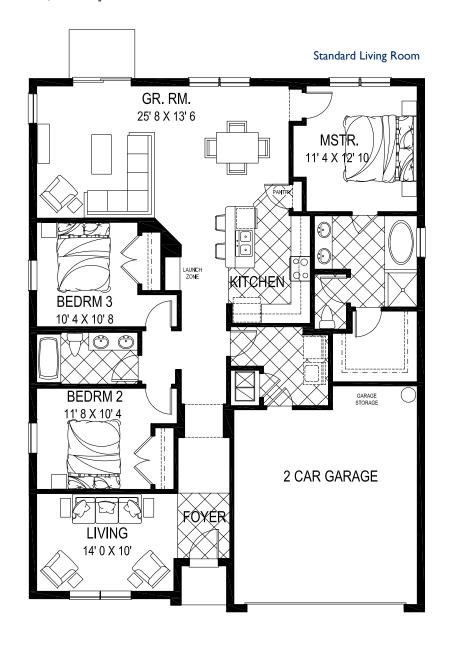
Builder #CGC1507971



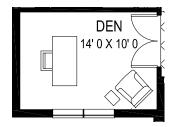
BARTLEY FLEX Floorplan | 3 Bedroom, 2 Bath

Square Footage

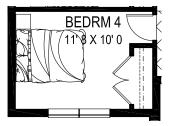
Living Area: 1,695 Sq. Ft.
Front Entry: 18 Sq. Ft.
Garage: 422 Sq. Ft. **TOTAL: 2,135 Sq. Ft.**



Den Option in lieu of Living



4th Bedroom Option in lieu of Living





Builder #CGC1507971



BARTLEY FLEX Elevation | 3 Bedroom, 2 Bath

Square Footage

Living Area: 1,695 Sq. Ft.
Front Entry: 18 Sq. Ft.
Garage: 422 Sq. Ft. **TOTAL: 2,135 Sq. Ft.**









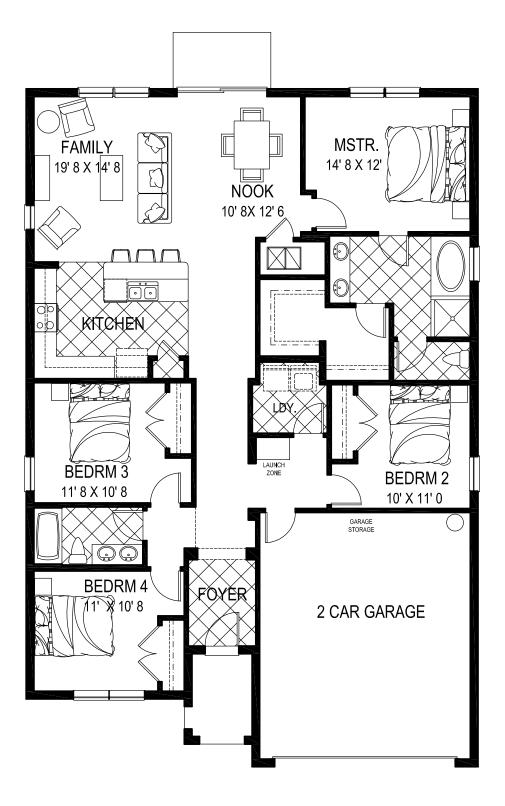
Builder #CGC1507971



KENNEDY Floorplan | 4 Bedroom, 2 Bath

Square Footage

Living Area: 1,817 Sq. Ft.
Front Entry: 45 Sq. Ft.
Garage: 441 Sq. Ft. **TOTAL:** 2,303 Sq. Ft.

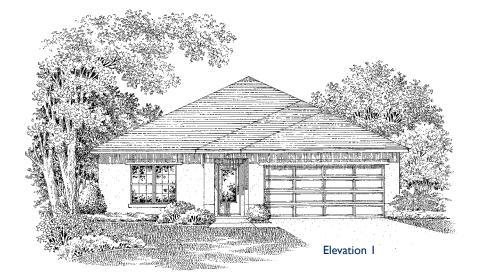




Builder #CGC1507971



Living Area: 1,817 Sq. Ft.
Front Entry: 45 Sq. Ft.
Garage: 441 Sq. Ft. **TOTAL: 2,303 Sq. Ft.**



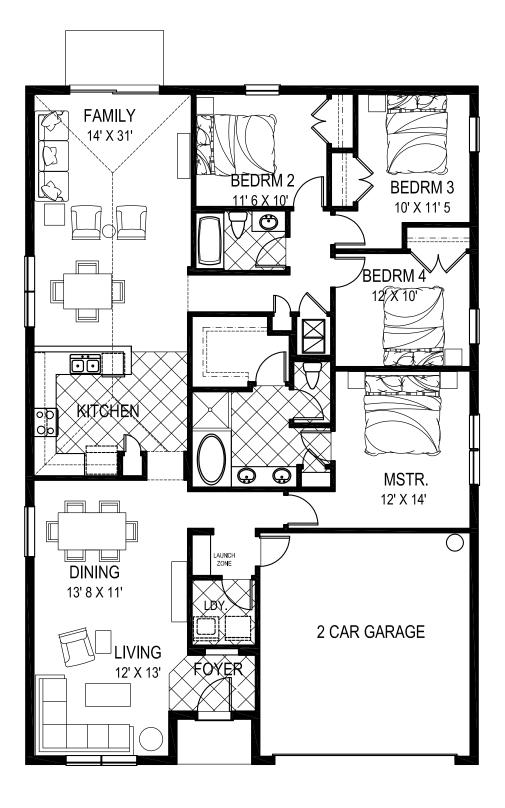




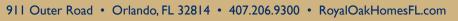


Builder #CGC1507971

Living Area: 1,927 Sq. Ft. Front Entry: 27 Sq. Ft. Garage: 397 Sq. Ft. **TOTAL:** 2,351 Sq. Ft.







Living Area: 1,927 Sq. Ft. Front Entry: 27 Sq. Ft. Garage: 397 Sq. Ft. **TOTAL:** 2,351 Sq. Ft.



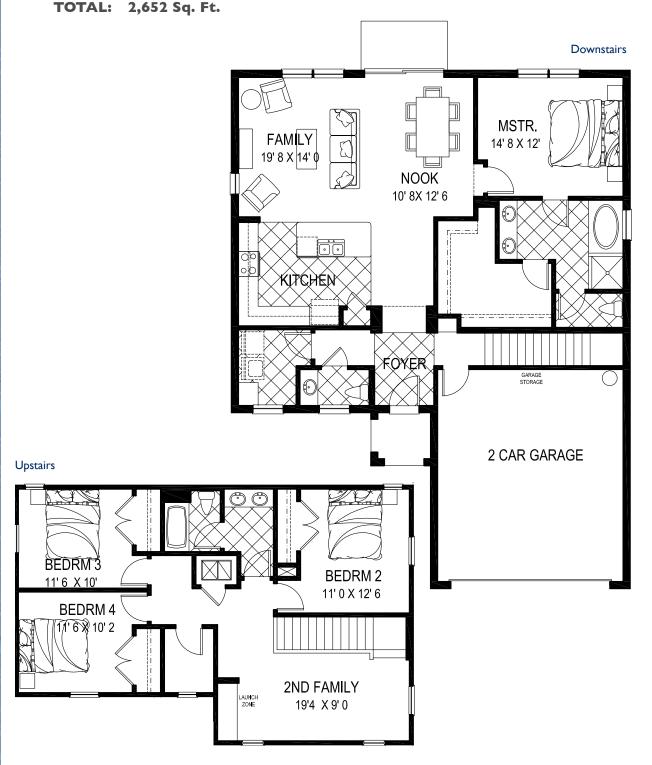






MONICA

Living Area: 2,181 Sq. Ft. Front Entry: 32 Sq. Ft. Garage: 438 Sq. Ft.





Builder #CGC1507971



Living Area: 2,181 Sq. Ft. Front Entry: 32 Sq. Ft. Garage: 438 Sq. Ft. **TOTAL:** 2,652 Sq. Ft.



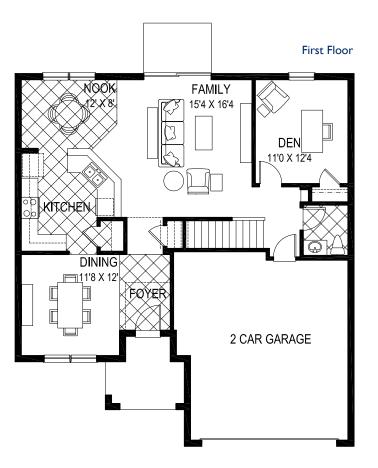




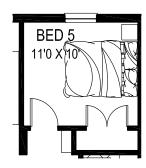


Living Area: 2,347 Sq. Ft. Front Entry: 69 Sq. Ft. Garage: 468 Sq. Ft.

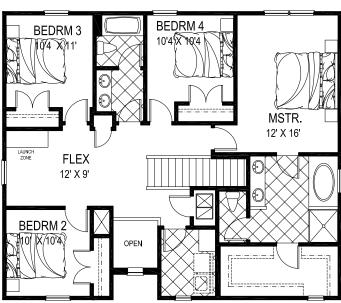
TOTAL: 2,884 Sq. Ft.



5th Bedroom Option in lieu of Den



Second Floor





Living Area: 2,347 Sq. Ft. Front Entry: 69 Sq. Ft. Garage: 468 Sq. Ft. **TOTAL:** 2,884 Sq. Ft.





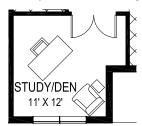




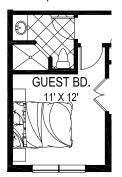
SORIN

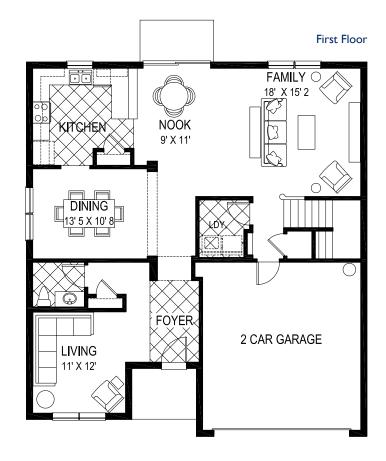
Living Area: 2,544 Sq. Ft. Front Entry: 49 Sq. Ft. Garage: 396 Sq. Ft. **TOTAL:** 2,989 Sq. Ft.

Den Option in lieu of Living

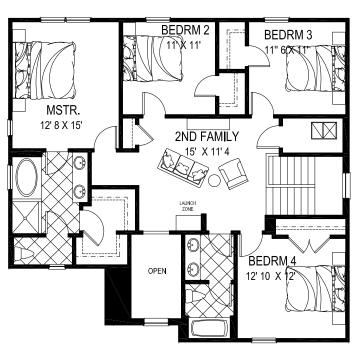


Guest Room Option in lieu of Living





Second Floor





TURLINGTON



TURLINGTON Elevation | 4-5 Bedroom, 2.5-3 Bath

Square Footage

Living Area: 2,544 Sq. Ft.
Front Entry: 49 Sq. Ft.
Garage: 396 Sq. Ft. **TOTAL:** 2,989 Sq. Ft.









Builder #CGC1507971

Living Area: 2,768 Sq. Ft. Front Entry: 47 Sq. Ft. Garage: 396 Sq. Ft. 3,211 Sq. Ft. TOTAL:

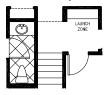
2nd Master Bedroom in lieu of Super Family Room

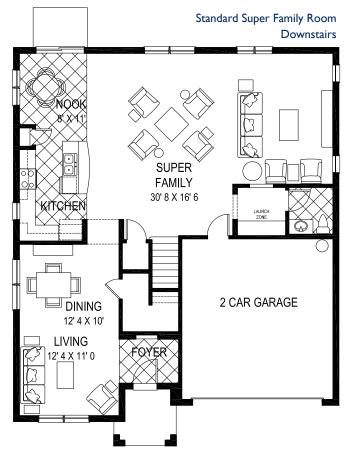
Guest Room in lieu of Super Family Room





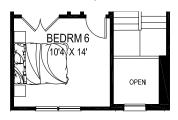
Powder Bathroom with **Bedroom Options**

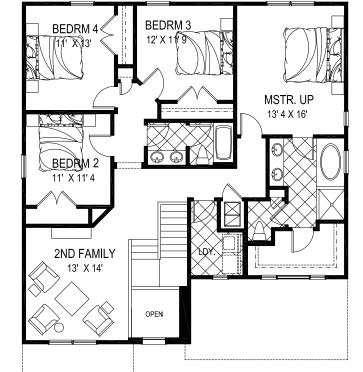




Standard 2nd Family Room **Upstairs**









VALENCIA

Living Area: 2,768 Sq. Ft. Front Entry: 47 Sq. Ft. Garage: 396 Sq. Ft. **TOTAL:** 3,211 Sq. Ft.









VALENCIA



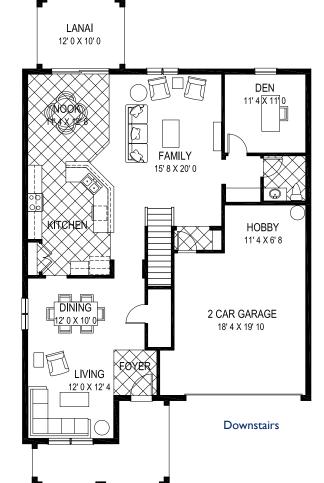
WESTMORLY Floorplan | 4-6 Bedroom, 2.5 Bath

Square Footage

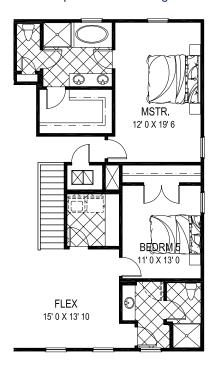
Living Area: 3,237 Sq. Ft. Front Entry: 156 Sq. Ft. Lanai: 121 Sq. Ft. Garage: 483 Sq. Ft.

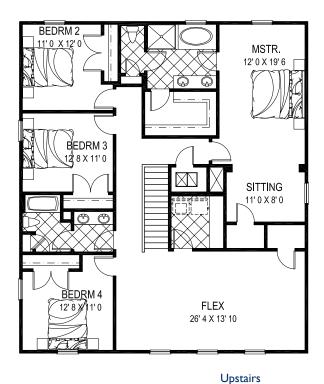
TOTAL: 3,997 Sq. Ft.





Upstairs 5th Bedroom Option in lieu of Sitting





E

Builder #CGC1507971



WESTMORLY Elevation | 4-6 Bedroom, 2 Bath

Square Footage

Living Area: 3,237 Sq. Ft.
Front Entry: 156 Sq. Ft.
Lanai: 121 Sq. Ft.
Garage: 483 Sq. Ft.

TOTAL: 3,997 Sq. Ft.





Builder #CGC1507971